

Total Population

				Growth
	2010	2021	2026	Rate ¹
Duncan	3,181	3,811	4,158	1.76%
Spartanburg County	284,307	331,427	354,621	1.36%
Upstate SC	1,362,073	1,544,124	1,631,029	1.10%
South Carolina	4,625,364	5,321,206	5,665,411	1.26%

¹ Projected annual growth rate 2021-2026

Households & Families

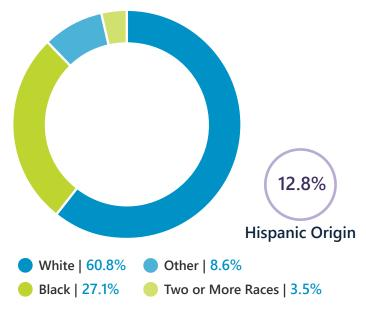
	2010	2021	2026
Total Households	1,236	1,496	1,634
Total Families	847	1,032	1,120
Average HH Size	2.56	2.55	2.54

Population by Age

	2010	2021	2026
Under 5	8.7%	7.3%	7.0%
5 to 9	8.6%	7.2%	7.1%
10 to 14	8.4%	6.9%	7.1%
15 to 24	15.3%	13.2%	12.9%
25 to 34	14.2%	15.8%	14.9%
35 to 44	14.7%	12.9%	13.0%
45 to 54	11.8%	12.8%	12.5%
55 to 64	8.6%	11.2%	11.3%
65+	9.9%	12.6%	14.2%

25.4% Under 18 41.5%

Prime Working Age 34.7 Median Age 2021 Population By Race & Ethnicity



2021 Employment by Industry

Agriculture/Mining | 0.0%

Construction | 2.5%

Manufacturing | 28.2%

Wholesale Trade | 1.9%

Retail Trade | 14.2%

Transportation/Utilities | 9.2%

Information | 1.8%

Finance/Insurance/Real Estate | 1.6%

Services | 37.3%

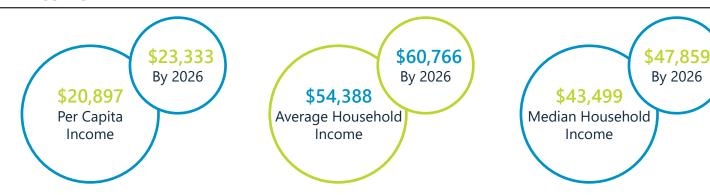
Public Administration | 3.3%

Employed Population, Age 16+ | 1,703 people or 93.8%

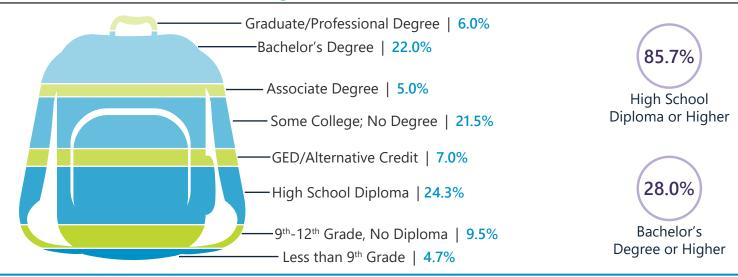
Gross Retail Sales By Fiscal Year



2021 Income



2021 Educational Attainment, Age 25+







Katherine O'Neil, *Chief Economic Development Officer* 864.594.5000 www.onespartanburginc.com



Appalachian Council of Governments 30 Century Circle, Greenville, SC 29607

30 Century Circle, Greenville, SC 29607 864.242.9733 www.scacog.org Town of Duncan

153 West Main Street, Duncan, SC 29334 864.439.2664 www.townofduncansc.com