

Total Population

| | 2010 | 2020 | 2025 | Growth Rate ¹ |
|-----------------|-----------|-----------|-----------|-----------------------------|
| Pelzer | 89 | 1,377 | 1,440 | 0.90% |
| Anderson County | 187,126 | 208,587 | 219,541 | 1.03% |
| Upstate SC | 1,362,073 | 1,534,241 | 1,622,166 | 1.12% |
| South Carolina | 4,625,364 | 5,282,232 | 5,629,430 | 1.28% |

¹ Projected annual growth rate 2020-2025

Households & Families

| | 2010 | 2020 | 2025 |
|------------------|------|------|------|
| Total Households | 33 | 567 | 593 |
| Total Families | 25 | 369 | 383 |
| Average HH Size | 2.41 | 2.43 | 2.43 |

Population by Age

| | 2010 | 2020 | 2025 |
|----------|-------|-------|-------|
| Under 5 | 2.2% | 5.7% | 5.5% |
| 5 to 9 | 7.9% | 5.9% | 5.8% |
| 10 to 14 | 9.0% | 5.7% | 6.0% |
| 15 to 24 | 12.4% | 11.3% | 10.8% |
| 25 to 34 | 7.9% | 13.4% | 12.4% |
| 35 to 44 | 14.6% | 12.0% | 11.5% |
| 45 to 54 | 12.4% | 13.3% | 13.3% |
| 55 to 64 | 19.1% | 13.6% | 13.4% |
| 65+ | 14.6% | 19.3% | 21.3% |

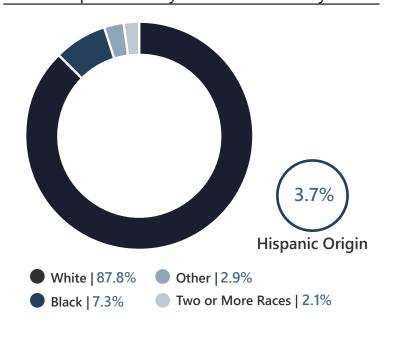




Age







2020 Employment by Industry

Agriculture/Mining | 0.0% Construction | 13.8% Manufacturing | 13.8%

Wholesale Trade | 1.2%

Retail Trade | 16.1%

Transportation/Utilities | 4.5%

Information | 1.0%

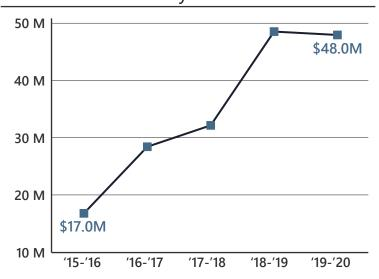
Finance/Insurance/Real Estate | 6.0%

Services | 40.7%

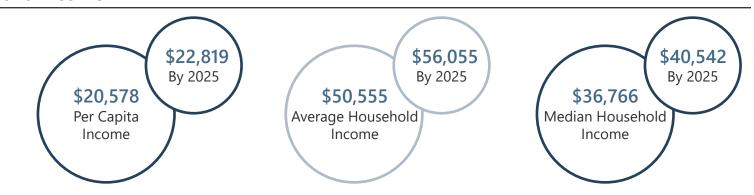
Public Administration | 3.1%

Employed Population, Age 16+ | 486 people or 90.2%

Gross Retail Sales By Fiscal Year



2020 Income



2020 Educational Attainment, Age 25+





12.7%)
Bachelor's

Degree or Higher



Anderson County Economic Development
Burriss Nelson, Economic Development Director
864.260.4386
www.andersoncountysc.org/econ-dev



Appalachian Council of Governments 30 Century Circle, Greenville, SC 29607 864.242.9733 www.scacog.org Town of Pelzer 103 Courtney Street, Pelzer, SC 29669 864.947.6231 www.townofpelzer.us