

Total Population

				Growth
	2010	2020	2025	Rate ¹
Pacolet	2,235	2,717	2,895	1.28%
Spartanburg County	284,307	332,410	356,350	1.40%
Upstate SC	1,362,073	1,534,241	1,622,166	1.12%
South Carolina	4,625,364	5,282,232	5,629,430	1.28%
· - · · · · · · · · · · · · · · · · · ·				

¹ Projected annual growth rate 2020-2025

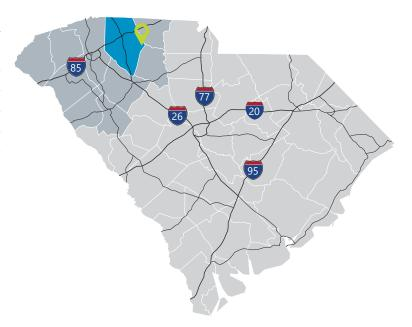
Households & Families

	2010	2020	2025
Total Households	962	1,163	1,241
Total Families	625	757	802
Average HH Size	2.31	2.33	2.33

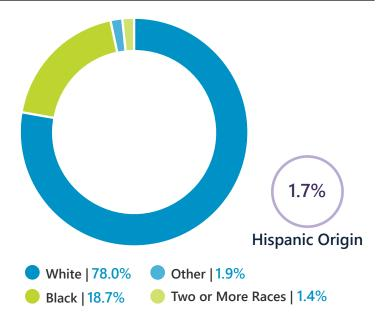
Population by Age

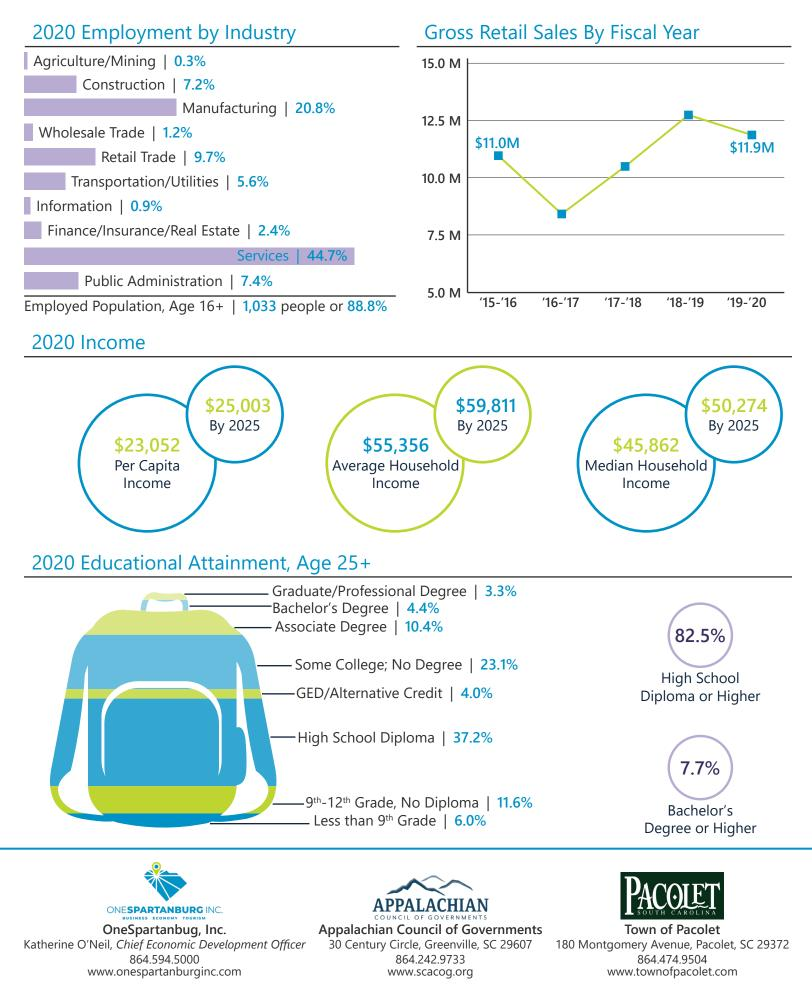
	2010	2020	2025
Under 5	5.2%	5.1%	4.9%
5 to 9	5.7%	5.7%	5.4%
10 to 14	6.1%	5.7%	6.0%
15 to 24	11.0%	9.6%	9.7%
25 to 34	10.6%	11.8%	9.9%
35 to 44	12.7%	12.2%	12.2%
45 to 54	14.0%	14.0%	12.9%
55 to 64	13.0%	14.9%	15.1%
65+	21.7%	21.1%	23.9%
			-





2020 Population By Race & Ethnicity





Sources: ESRI Business Analyst (2020 and 2025 Estimates); US Census Bureau (2010 Census Data), & SC Department of Revenue and Taxation (Fiscal Year Retail Sales)