

Total Population

				Growth
	2010	2020	2025	Rate ¹
Duncan	3,197	3,819	4,186	1.85%
Spartanburg County	284,307	332,410	356,350	1.40%
Upstate SC	1,362,073	1,534,241	1,622,166	1.12%
South Carolina	4,625,364	5,282,232	5,629,430	1.28%

¹ Projected annual growth rate 2020-2025

Households & Families

	2010	2020	2025
Total Households	1,236	1,491	1,632
Total Families	847	1,032	1,123
Average HH Size	2.56	2.56	2.56

Population by Age

	2010	2020	2025
Under 5	8.7%	7.4%	7.1%
5 to 9	8.6%	7.3%	7.2%
10 to 14	8.4%	7.0%	7.2%
15 to 24	15.3%	13.4%	13.0%
25 to 34	14.2%	15.9%	15.1%
35 to 44	14.7%	12.8%	12.9%
45 to 54	11.8%	13.1%	12.5%
55 to 64	8.6%	11.2%	11.4%
65+	9.9%	12.0%	13.7%

25.6%

Under 18

41.8%

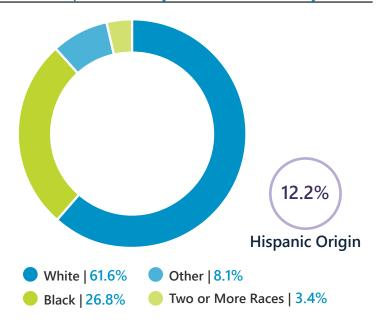
Prime Working Age



Median Age



2020 Population By Race & Ethnicity



2020 Employment by Industry

Agriculture/Mining | 0.0%

Construction | 2.6%

Manufacturing | 29.9%

Wholesale Trade | 1.9%

Retail Trade | 13.2%

Transportation/Utilities | 8.7%

Information | 1.8%

Finance/Insurance/Real Estate | 1.5%

Services | **37.4**%

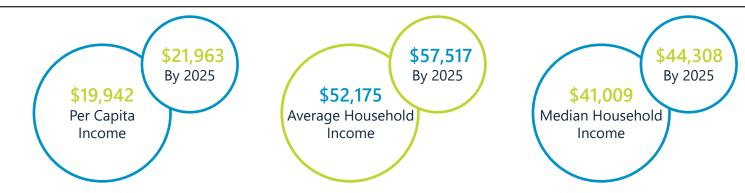
Public Administration | 3.0%

Employed Population, Age 16+ | 1,577 people or 88.0%

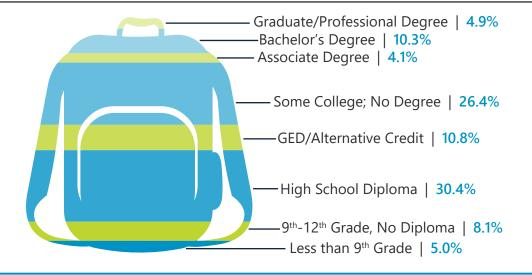
Gross Retail Sales By Fiscal Year



2020 Income



2020 Educational Attainment, Age 25+



86.9% High School

High School Diploma or Higher

15.2%

Bachelor's Degree or Higher



OneSpartanbug, Inc.

Katherine O'Neil, *Chief Economic Development Officer* 864.594.5000 www.onespartanburginc.com



Appalachian Council of Governments 30 Century Circle, Greenville, SC 29607

30 Century Circle, Greenville, SC 29607 864.242.9733 www.scacog.org

Town of Duncan

153 West Main Street, Duncan, SC 29334 864.439.2664 www.townofduncansc.com