

Total Population

	2010	2020	2025	Growth Rate ¹
Central Pacolet	216	252	271	1.46%
Spartanburg County	284,307	332,410	356,350	1.40%
Upstate SC	1,362,073	1,534,241	1,622,166	1.12%
South Carolina	4,625,364	5,282,232	5,629,430	1.28%

¹ Projected annual growth rate 2020-2025

Households & Families

	2010	2020	2025
Total Households	94	110	118
Total Families	52	68	73
Average HH Size	2.30	2.29	2.30

Population by Age

	2010	2020	2025
Under 5	5.6%	5.2%	4.8%
5 to 9	5.1%	6.0%	5.5%
10 to 14	7.4%	6.0%	5.9%
15 to 24	9.3%	9.5%	10.0%
25 to 34	7.9%	11.5%	10.0%
35 to 44	14.3%	12.7%	11.8%
45 to 54	13.5%	13.1%	13.7%
55 to 64	19.4%	15.5%	13.7%
65+	17.7%	20.6%	24.4%

16.7%

Under 18

37.3%

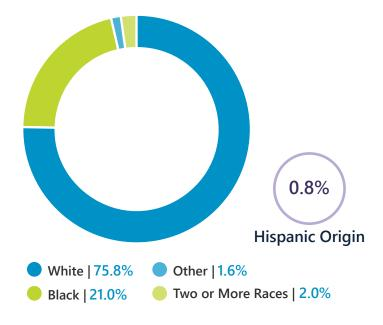
Prime Working Age



Median Age



2020 Population By Race & Ethnicity



2020 Employment by Industry

Agriculture/Mining | 0.0% Construction | 9.1% Manufacturing | 20.5%

Wholesale Trade | 0.0%

Retail Trade | 13.6%

Transportation/Utilities | 6.8%

Information | 0.0%

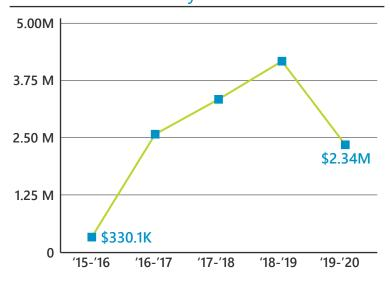
Finance/Insurance/Real Estate | 3.4%

Services | **38.7**%

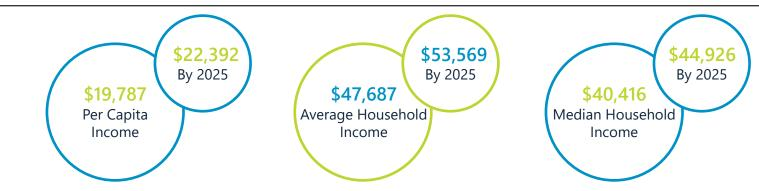
Public Administration | 8.0%

Employed Population, Age 16+ | 90 people or 91.8%

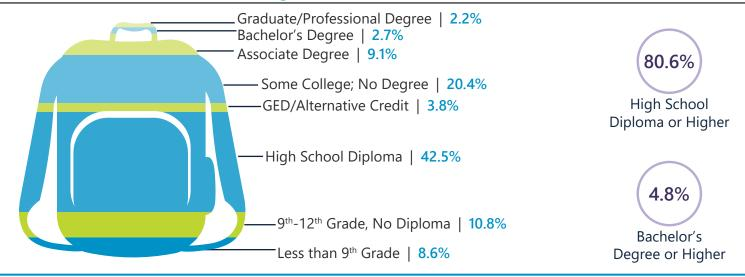
Gross Retail Sales By Fiscal Year



2020 Income



2020 Educational Attainment, Age 25+





OneSpartanbug, Inc. Katherine O'Neil, *Chief Economic Development Officer* 864.594.5000

864.594.5000 www.onespartanburginc.com



Appalachian Council of Governments 30 Century Circle, Greenville, SC 29607 864.242.9733 www.scacog.org