

Total Population

				Growth
	2010	2020	2025	Rate ¹
Blacksburg	1,848	1,964	2,015	0.51%
Cherokee County	55,342	57,978	59,212	0.25%
Upstate SC	1,362,073	1,534,241	1,622,166	1.12%
South Carolina	4,625,364	5,282,232	5,629,430	1.28%

¹ Projected annual growth rate 2020-2025

Households & Families

	2010	2020	2025
Total Households	747	789	809
Total Families	498	549	560
Average HH Size	2.47	2.49	2.49

Population by Age

	2010	2020	2025
Under 5	7.7%	5.8%	5.6%
5 to 9	7.7%	5.8%	5.5%
10 to 14	7.7%	5.9%	6.0%
15 to 24	15.8%	11.8%	11.1%
25 to 34	11.0%	13.0%	11.2%
35 to 44	14.1%	12.7%	13.5%
45 to 54	11.9%	13.5%	12.8%
55 to 64	10.3%	14.1%	14.6%
65+	13.6%	17.3%	19.9%

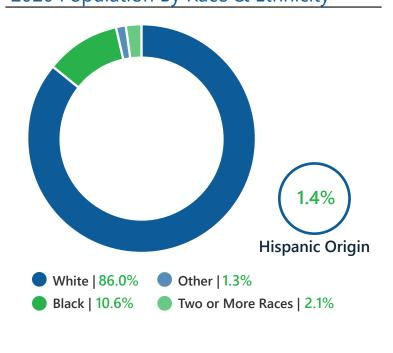




Age







2020 Employment by Industry

Agriculture/Mining | 0.2%

Construction | 2.5%

Manufacturing | 23.4%

Wholesale Trade | 2.8%

Retail Trade | 14.0%

Transportation/Utilities | 9.5%

Information | 0.6%

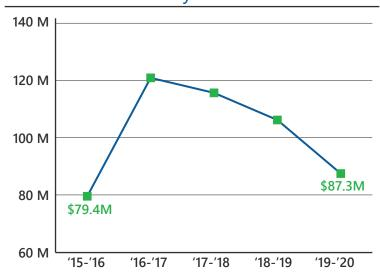
Finance/Insurance/Real Estate | 3.1%

Services | 40.1%

Public Administration | 4.0%

Employed Population, Age 16+ | 680 people or 86.5%

Gross Retail Sales By Fiscal Year




2020 Income



\$46,761 By 2025 \$42,816 Average Household Income \$29,245 By 2025 \$26,875 Median Household Income

2020 Educational Attainment, Age 25+



79.4%)
High School
Diploma or Higher

17.1%)

Bachelor's

Degree or Higher







Cherokee County Development Board Jim Cook, Executive Director 864.206.2804 www.cherokeecountydevelopmentboard.com

Appalachian Council of Governments 30 Century Circle, Greenville, SC 29607 864.242.9733 www.scacog.org Town of Blacksburg 105 S. Shelby Street, Blacksburg, SC 29702 864.839.2332

www.town of blacks burgsc.com