

**Total Population** 

				Growth
	2010	2020	2025	Rate <sup>1</sup>
Wellford	2,378	2,781	2,966	1.30%
Spartanburg County	284,307	332,410	356,350	1.40%
Upstate SC	1,362,073	1,534,241	1,622,166	1.12%
South Carolina	4,625,364	5,282,232	5,629,430	1.28%

<sup>&</sup>lt;sup>1</sup> Projected annual growth rate 2020-2025

#### Households & Families

	2010	2020	2025
Total Households	969	1,126	1,197
Total Families	626	741	784
Average HH Size	2.42	2.45	2.46

## Population by Age

	2010	2020	2025
Under 5	7.1%	6.3%	6.1%
5 to 9	5.5%	6.6%	6.4%
10 to 14	5.9%	6.5%	6.9%
15 to 24	12.9%	9.7%	10.4%
25 to 34	12.0%	13.2%	10.4%
35 to 44	12.8%	12.4%	13.8%
45 to 54	15.2%	13.1%	11.7%
55 to 64	12.9%	14.3%	13.7%
65+	15.6%	17.7%	20.7%

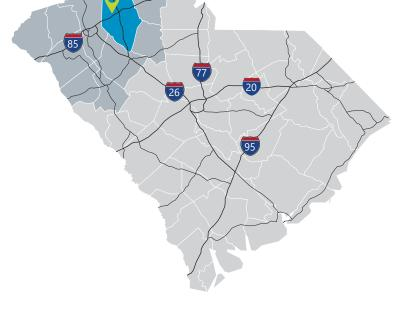
22.5%

Under 18

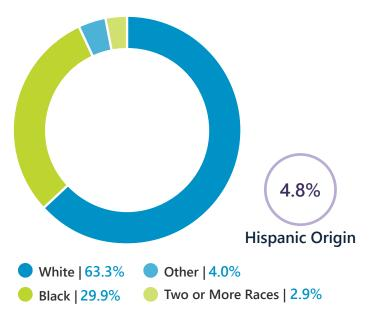
38.8%

Prime Working Age 40.7

Median Age



# 2020 Population By Race & Ethnicity



### 2020 Employment by Industry

# Agriculture/Mining | 0.0% Construction | 5.0%

Manufacturing | 26.4%

Wholesale Trade | 2.8%

Retail Trade | 13.9%

Transportation/Utilities | 3.8%

Information | 2.6%

Finance/Insurance/Real Estate | 3.2%

Services | 41.1%

Public Administration | 1.1%

Employed Population, Age 16+ | 1,057 people or 89.0%

### Gross Retail Sales By Fiscal Year




#### 2020 Income



\$65,958 By 2025 \$59,286 Average Household Income

\$52,605 By 2025 \$48.087 Median Household Income

### 2020 Educational Attainment, Age 25+



85.3% High School

Diploma or Higher

10.7% Bachelor's Degree or Higher



#### OneSpartanbug, Inc.

Katherine O'Neil, Chief Economic Development Officer 864.594.5000 www.onespartanburginc.com



#### **Appalachian Council of Governments** 30 Century Circle, Greenville, SC 29607 864.242.9733

www.scacog.org



City of Wellford 127 Syphrit Road, Wellford, SC 29385 864.439.4875 www.cityofwellford.com